



# UNIVERSITY OF CAMBRIDGE INTERNATIONAL EXAMINATIONS International General Certificate of Secondary Education

MATHEMATICS 0580/04, 0581/04

Paper 4 (Extended) May/June 2008

2 hours 30 minutes

Additional Materials: Answer Booklet/Paper Electronic calculator

Geometrical instruments Graph paper (1 sheet)
Mathematical tables (optional) Tracing paper (optional)

#### **READ THESE INSTRUCTIONS FIRST**

If you have been given an Answer Booklet, follow the instructions on the front cover of the Booklet.

Write your Centre number, candidate number and name on all the work you hand in.

Write in dark blue or black pen.

You may use a soft pencil for any diagrams or graphs.

Do not use staples, paper clips, highlighters, glue or correction fluid.

### Answer all questions.

All working must be clearly shown. It should be done on the same sheet as the rest of the answer.

Marks will be given for working which shows that you know how to solve the problem even if you get the answer wrong.

Electronic calculators should be used.

If the degree of accuracy is not specified in the question, and if the answer is not exact, give the answer to three significant figures.

Give answers in degrees to one decimal place.

For  $\pi$  use either your calculator value or 3.142.

At the end of the examination, fasten all your work securely together.

The number of marks is given in brackets [ ] at the end of each question or part question.

The total of the marks for this paper is 130.



### DO NOT WRITE YOUR ANSWERS ON THIS QUESTION PAPER.

# WRITE ALL YOUR WORKING AND ANSWERS ON THE SEPARATE ANSWER BOOK OR PAPER PROVIDED.

1 Vreni took part in a charity walk. She walked a distance of 20 kilometres.

- (a) She raised money at a rate of \$12.50 for each kilometre.
  - (i) How much money did she raise by walking the 20 kilometres? [1]
  - (ii) The money she raised in part (a)(i) was  $\frac{5}{52}$  of the total money raised.

    Work out the total money raised. [2]
  - (iii) In the previous year the total money raised was \$2450.

    Calculate the percentage increase on the previous year's total.

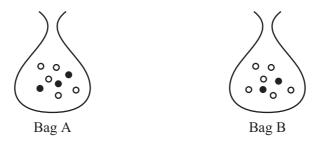
    [2]
- **(b)** Part of the 20 kilometres was on a road and the rest was on a footpath. The ratio road distance: footpath distance was 3:2.
  - (i) Work out the road distance. [2]
  - (ii) Vreni walked along the road at 3 km/h and along the footpath at 2.5 km/h. How long, in hours and minutes, did Vreni take to walk the 20 kilometres? [2]
  - (iii) Work out Vreni's average speed. [1]
  - (iv) Vreni started at 08 55. At what time did she finish? [1]
- (c) On a map, the distance of 20 kilometres was represented by a length of 80 centimetres. The scale of the map was 1: *n*.

  Calculate the value of *n*.
- 2 (a) (i) Factorise  $x^2 x 20$ . [2]
  - (ii) Solve the equation  $x^2 x 20 = 0$ . [1]
  - (b) Solve the equation  $3x^2 2x 2 = 0$ . Show all your working and give your answers correct to 2 decimal places. [4]
  - (c)  $y = m^2 4n^2$ .
    - (i) Factorise  $m^2 4n^2$ . [1]
    - (ii) Find the value of y when m = 4.4 and n = 2.8. [1]
    - (iii) m = 2x + 3 and n = x 1. Find y in terms of x, in its simplest form. [2]
    - (iv) Make *n* the subject of the formula  $y = m^2 4n^2$ . [3]

(d) (i)  $m^4 - 16n^4$  can be written as  $(m^2 - kn^2)(m^2 + kn^2)$ . Write down the value of k. [1]

(ii) Factorise completely  $m^4n - 16n^5$ . [2]

## 3 (a)



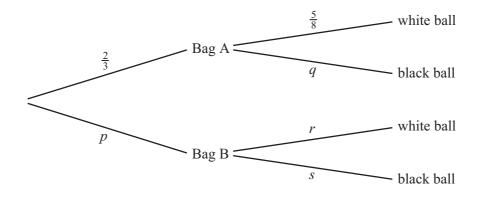
Nadia must choose a ball from Bag A or from Bag B.

The probability that she chooses Bag A is  $\frac{2}{3}$ .

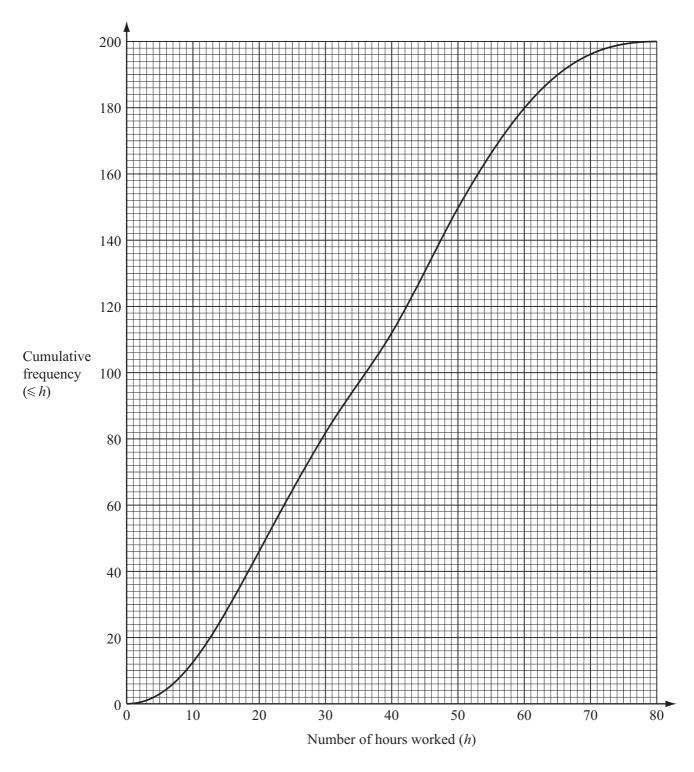
Bag A contains 5 white and 3 black balls.

Bag B contains 6 white and 2 black balls.

The tree diagram below shows some of this information.



- (i) Find the values of p, q, r and s. [3]
- (ii) Find the probability that Nadia chooses Bag A and then a white ball. [2]
- (iii) Find the probability that Nadia chooses a white ball. [2]
- **(b)** Another bag contains 7 green balls and 3 yellow balls. Sani takes three balls out of the bag, without replacement.
  - (i) Find the probability that all three balls he chooses are yellow. [2]
  - (ii) Find the probability that at least one of the three balls he chooses is green. [1]



200 people record the number of hours they work in a week. The cumulative frequency graph shows this information.

(a) Use the graph to find

| (·) | the median, | [1] |
|-----|-------------|-----|
| (1) | the median  | 111 |
|     |             |     |

(ii) the upper quartile, [1]

(iii) the inter-quartile range, [1]

(iv) the number of people who work more than 60 hours in a week. [2]

**(b)** Omar uses the graph to make the following frequency table.

| Hours worked (h) | 0< <i>h</i> ≤10 | 10< <i>h</i> ≤20 | 20< <i>h</i> ≤30 | 30< <i>h</i> ≤40 | 40< <i>h</i> ≤50 | 50< <i>h</i> ≤60 | 60< <i>h</i> ≤70 | 70< <i>h</i> ≤80 |
|------------------|-----------------|------------------|------------------|------------------|------------------|------------------|------------------|------------------|
| Frequency        | 12              | 34               | 36               | 30               | 38               | 30               | p                | q                |

(i) Use the graph to find the values of p and q. [2]

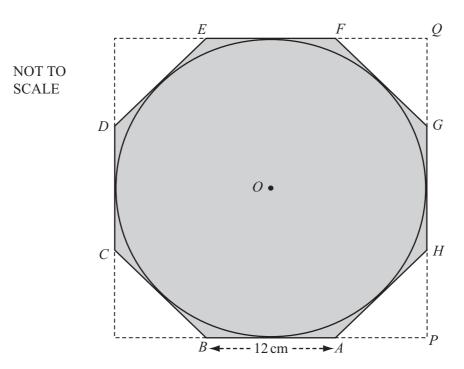
(ii) Calculate an estimate of the mean number of hours worked in a week. [4]

(c) Shalini uses the graph to make a different frequency table.

| Hours worked (h) | 0< <i>h</i> ≤30 | 30< <i>h</i> ≤40 | 40< <i>h</i> ≤50 | 50< <i>h</i> ≤80 |
|------------------|-----------------|------------------|------------------|------------------|
| Frequency        | 82              | 30               | 38               | 50               |

When she draws a histogram, the height of the column for the interval  $30 < h \le 40$  is 9 cm.

Calculate the height of each of the other three columns. [4]

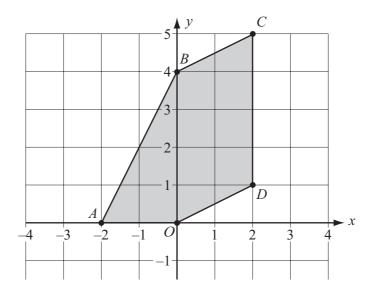


A circle, centre O, touches all the sides of the regular octagon ABCDEFGH shaded in the diagram.

The sides of the octagon are of length 12 cm.

BA and GH are extended to meet at P. HG and EF are extended to meet at Q.

| (a)        | (i)   | Show that angle $BAH$ is 135°.                                     | [2] |
|------------|-------|--|-----|
|            | (ii)  | Show that angle $APH$ is $90^{\circ}$ .                            | [1] |
| <b>(b)</b> | Cal   | culate   |     |
|            | (i)   | the length of PH,  | [2] |
|            | (ii)  | the length of $PQ$ ,   | [2] |
|            | (iii) | the area of triangle APH,  | [2] |
|            | (iv)  | the area of the octagon.   | [3] |
| (c)        | Cal   | culate   |     |
|            | (i)   | the radius of the circle,  | [2] |
|            | (ii)  | the area of the circle as a percentage of the area of the octagon. | [3] |



The pentagon *OABCD* is shown on the grid above.

(a) Write as column vectors

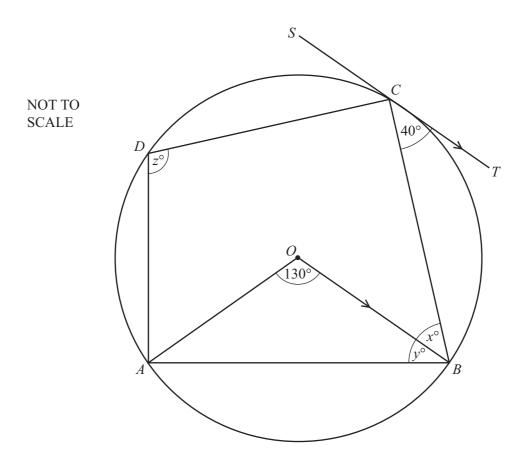
(i) 
$$\overrightarrow{OD}$$
, [1]

(ii) 
$$\overrightarrow{BC}$$
.

- (b) Describe fully the single transformation which maps the side BC onto the side OD. [2]
- (c) The shaded area inside the pentagon is defined by 5 inequalities.

One of these inequalities is  $y \le \frac{1}{2} x + 4$ .

7 (a)



A, B, C and D lie on a circle, centre O. SCT is the tangent at C and is parallel to OB. Angle  $AOB = 130^{\circ}$ , and angle  $BCT = 40^{\circ}$ . Angle  $OBC = x^{\circ}$ , angle  $OBA = y^{\circ}$  and angle  $ADC = z^{\circ}$ .

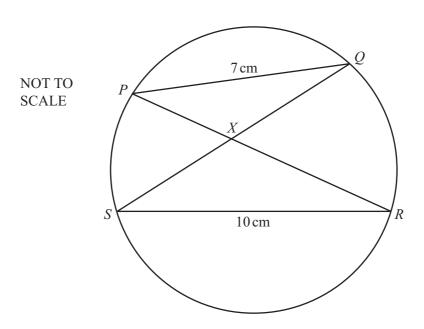
(i) Write down the geometrical word which completes the following statement.

(ii) Find the values of x, y and z. [3]

(iii) Write down the value of angle *OCT*. [1]

(iv) Find the value of the **reflex** angle *AOC*. [1]

**(b)** 



P, Q, R and S lie on a circle.

PQ = 7 cm and SR = 10 cm.

PR and QS intersect at X.

The area of triangle  $SRX = 20 \text{ cm}^2$ .

(i) Write down the geometrical word which completes the following statement.

"Triangle 
$$PQX$$
 is ————— to triangle  $SRX$ ." [1]

- (ii) Calculate the area of triangle PQX. [2]
- (iii) Calculate the length of the perpendicular height from X to RS. [2]

| 8 | Answer the whole of this question on a sheet of graph paper. |
|---|--|
|   | Use one side for your working and one side for your graphs.  |

Alaric invests \$100 at 4% per year compound interest.

(a) How many dollars will Alaric have after 2 years?

[2]

**(b)** After x years, Alaric will have y dollars. He knows a formula to calculate y. The formula is  $y = 100 \times 1.04^x$ 

| x (Years)   | 0   | 10 | 20  | 30 | 40  |
|-------------|-----|----|-----|----|-----|
| y (Dollars) | 100 | p  | 219 | q  | 480 |

Use this formula to calculate the values of p and q in the table.

[2]

(c) Using a scale of 2 cm to represent 5 years on the x-axis and 2 cm to represent \$50 on the y-axis, draw an x-axis for  $0 \le x \le 40$  and a y-axis for  $0 \le y \le 500$ .

Plot the five points in the table and draw a smooth curve through them.

[5]

- (d) Use your graph to estimate
  - (i) how many dollars Alaric will have after 25 years,

[1]

(ii) how many years, to the nearest year, it takes for Alaric to have \$200.

[1]

- (e) Beatrice invests \$100 at 7% per year simple interest.
  - (i) Show that after 20 years Beatrice has \$240.

[2]

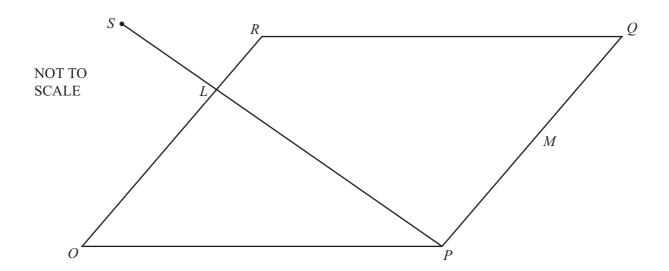
(ii) How many dollars will Beatrice have after 40 years?

[1]

- (iii) On the same grid, draw a graph to show how the \$100 which Beatrice invests will increase during the 40 years. [2]
- (f) Alaric first has more than Beatrice after *n* years.

[1]

Use your graphs to find the value of n.



OPQR is a parallelogram.

O is the origin.

$$\overrightarrow{OP} = \mathbf{p}$$
 and  $\overrightarrow{OR} = \mathbf{r}$ .

M is the mid-point of PQ and L is on OR such that OL:LR=2:1.

The line PL is extended to the point S.

(a) Find, in terms of p and r, in their simplest forms,

(i) 
$$\overrightarrow{OQ}$$
, [1]

(ii) 
$$\overrightarrow{PR}$$
, [1]

(iii) 
$$\overrightarrow{PL}$$
, [1]

(iv) the position vector of 
$$M$$
. [1]

**(b)** *PLS* is a straight line and  $PS = \frac{3}{2}PL$ .

Find, in terms of  $\mathbf{p}$  and/or  $\mathbf{r}$ , in their simplest forms,

(i) 
$$\overrightarrow{PS}$$
, [1]

(ii) 
$$\overrightarrow{QS}$$
. [2]

(c) What can you say about the points 
$$Q$$
,  $R$  and  $S$ ? [1]

| 1  | 2  | 3  | 4  | 5  | 6  |
|----|----|----|----|----|----|
| 7  | 8  | 9  | 10 | 11 | 12 |
| 13 | 14 | 15 | 16 | 17 | 18 |
| 19 | 20 | 21 | 22 | 23 | 24 |
| 25 | 26 | 27 | 28 | 29 | 30 |
| 31 | 32 | 33 | 34 | 35 | 36 |

A 3 by 3 square

| x | b | c |
|---|---|---|
| d | e | f |
| g | h | i |

can be chosen from the 6 by 6 grid above.

[2]

[1]

(a) One of these squares is

| 8  | 9  | 10 |
|----|----|----|
| 14 | 15 | 16 |
| 20 | 21 | 22 |

In this square, x = 8, c = 10, g = 20 and i = 22.

For this square, calculate the value of

(i) 
$$(i-x)-(g-c)$$
, [1]

(ii) 
$$cg - xi$$
.

**(b)** 

| x | b | c |
|---|---|---|
| d | e | f |
| g | h | i |

- (i) c = x + 2. Write down g and i in terms of x.
- (ii) Use your answers to **part(b)(i)** to show that (i-x)-(g-c) is constant.
- (iii) Use your answers to part(b)(i) to show that cg xi is constant. [2]

(c) The 6 by 6 grid is replaced by a 5 by 5 grid as shown.

| 1  | 2  | 3  | 4  | 5  |
|----|----|----|----|----|
| 6  | 7  | 8  | 9  | 10 |
| 11 | 12 | 13 | 14 | 15 |
| 16 | 17 | 18 | 19 | 20 |
| 21 | 22 | 23 | 24 | 25 |

A 3 by 3 square

| x | b | c |
|---|---|---|
| d | e | f |
| g | h | i |

can be chosen from the 5 by 5 grid.

For any 3 by 3 square chosen from this 5 by 5 grid, calculate the value of

(i) 
$$(i-x)-(g-c)$$
, [1]

(ii) 
$$cg - xi$$
.

(d) A 3 by 3 square is chosen from an n by n grid.

(i) Write down the value of 
$$(i-x)-(g-c)$$
. [1]

(ii) Find g and i in terms of x and n. [2]

(iii) Find cg - xi in its simplest form. [1]

# **BLANK PAGE**

# **BLANK PAGE**

### **BLANK PAGE**

Permission to reproduce items where third-party owned material protected by copyright is included has been sought and cleared where possible. Every reasonable effort has been made by the publisher (UCLES) to trace copyright holders, but if any items requiring clearance have unwittingly been included, the publisher will be pleased to make amends at the earliest possible opportunity.

University of Cambridge International Examinations is part of the Cambridge Assessment Group. Cambridge Assessment is the brand name of University of Cambridge Local Examinations Syndicate (UCLES), which is itself a department of the University of Cambridge.